# smartsheet ENGAGE 18 / Accelerate Your Smartsheet Solutions



Jonathon Fullerton
Senior Project Manager
Roche Diagnostics



**Linda Lauritano**Vice President, PMO
Motus



Joel Cox Implementation Program Director, Roche Diagnostics



Chris Marsh Research Director 451 Research



**Larry Tu** Director, IT Western Digital Certain information set forth in this presentation may be "forward-looking information." Except for statements of historical fact, information contained herein may constitute forward-looking statements. Forward-looking statements are not guarantees of future performance and undue reliance should not be placed on them. Such forward-looking statements necessarily involve known and unknown risks and uncertainties, many of which are and will be described in Smartsheet's filings with the US Securities and Exchange Commission, and these risks and uncertainties may cause actual performance and financial results in future periods to differ materially from any projections of future performance or results expressed or implied by such forward-looking statements. Although forward-looking statements contained herein are based upon what Smartsheet management believes are reasonable assumptions, there can be no assurance that forward-looking statements will prove to be accurate, as actual results and future events could differ materially from those anticipated in such statements. Smartsheet undertakes no obligation to update forward-looking statements except as required by law.

Smartsheet is a registered trademark of Smartsheet Inc. The names and logos of actual companies and products used in this presentation are the trademarks of their respective owners and no endorsement or affiliation is implied by their use.





# Management of High Value Work is Decentralizing

Between 51-100 people

Up to 50 people

Typical number of items tracked over the course of a project



Between 51-100 people

More than 300 people

## Everyone is a "Project" Leader

Operations	Legal	Marketing	Sales		
<ul> <li>Operations Manager</li> <li>VP Operations</li> <li>Regional Operations Manager</li> <li>Director of Client Services</li> <li>VP Technical Operations</li> </ul>	<ul> <li>General Counsel</li> <li>Chief Legal Officer</li> <li>Director of Legal         Affairs </li> <li>Compliance Officer</li> <li>Director of Legal         Project Management         Office </li> </ul>	<ul> <li>Director of Global Product Marketing</li> <li>VP Marketing and Product Management</li> <li>VP Sales and Marketing</li> <li>Creative Director</li> <li>Director Online Marketing</li> </ul>	<ul> <li>Director of Teaching and Sales</li> <li>VP Sales</li> <li>Group Account Director</li> <li>Senior Director Customer Sales and Service</li> <li>Director Sales and Real Estate</li> </ul>		

Source: 451 Research, anonymized list of work management tools' customer job titles.



## **Everyone is a "Project" Leader**

Finance	Finance Product Development		Information Technology			
• CFO	• Director of Product	• Director of HR	• IT Director			
<ul> <li>VP Finance and</li> </ul>	Development and	<ul> <li>Manager of Recruiting</li> </ul>	<ul> <li>Director of Technology</li> </ul>			
Business Services	Engineering	Operations	<ul> <li>VP Software</li> </ul>			
<ul> <li>Manager or Tax</li> </ul>	Director of Engineering	<ul> <li>VP Operations</li> </ul>	Engineering			
Accounting and	• Director of Eloquence	<ul> <li>HR Business Partner</li> </ul>	<ul> <li>Chief Technologist and</li> </ul>			
Compliance	Services	• Senior Director of HR	Area Lead			
<ul> <li>VP Head of Tax and</li> </ul>	<ul> <li>Director of Purchasing</li> </ul>	Operations and	• Director IT Products			
Accounting Assets	• Senior Director	Recruiting				
• Director of Finance	Research and					
	Development					

Source: 451 Research, anonymized list of work management tools' customer job titles.



### **Preparing the PMO for the Shakeout**

Rethinking "projects" and "portfolios"

A new role and skills for the PMO New tools for business leaders A new vision for work execution

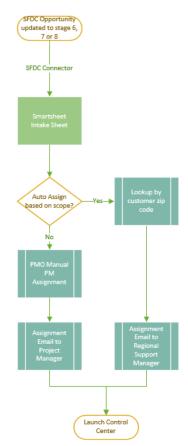






# **Project Assignment**

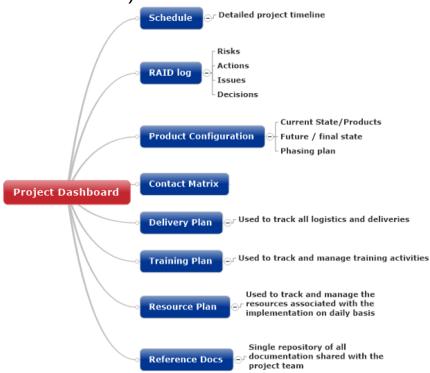
> Provision





# **Project Workspace**

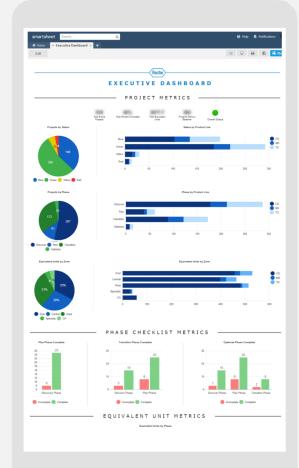
(Built per customer / site)





### **Executive Dashboard**

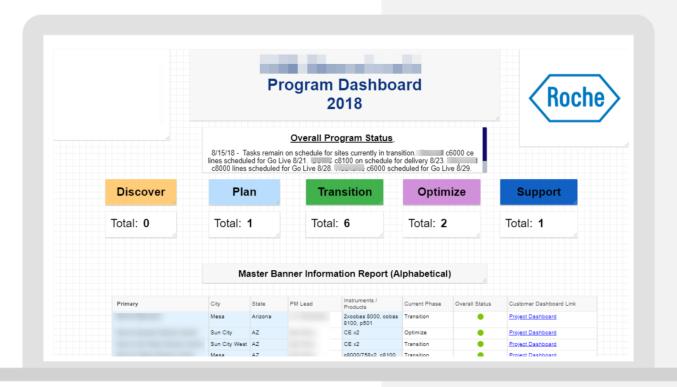
- Always current, updated as new projects added to portfolio.
- Drill down in to key business areas and roll up metrics across portfolio



### **Program Dashboards**

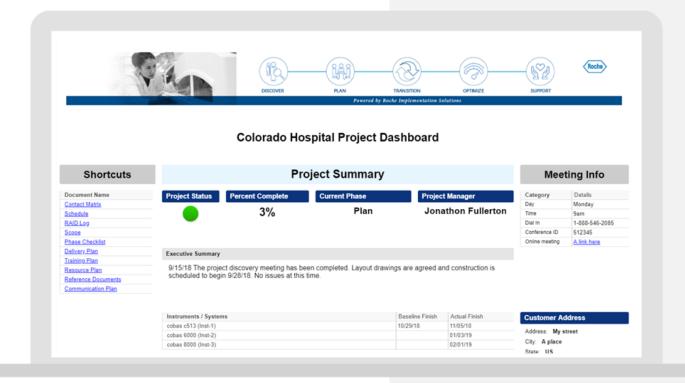
Roll up of individual project sites (workspaces) enabling customers to portfolio manage

Example: Multi-site IHN (Integrated Health Network)

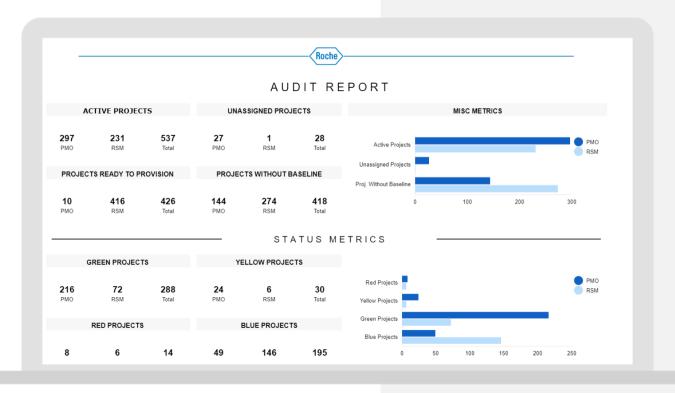


### **Project Dashboard**

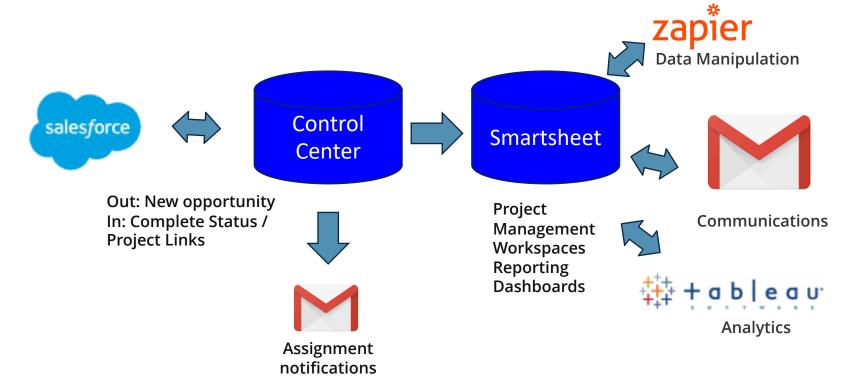
Customer Facing



# Compliance / Audit Dashboard



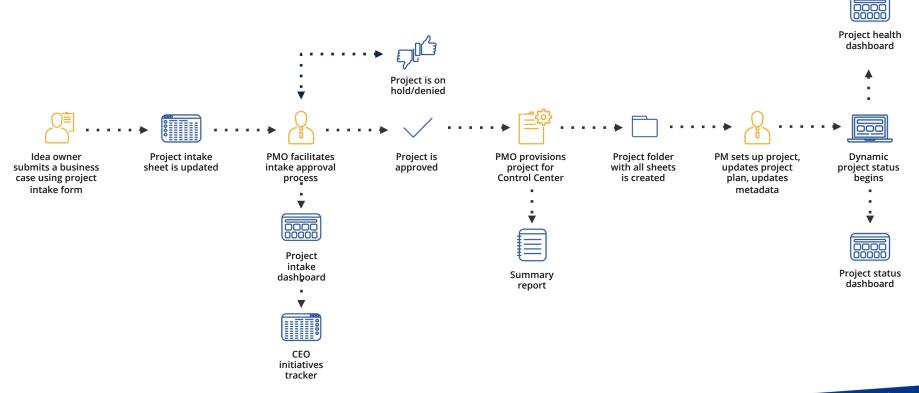
### **Data Connections**





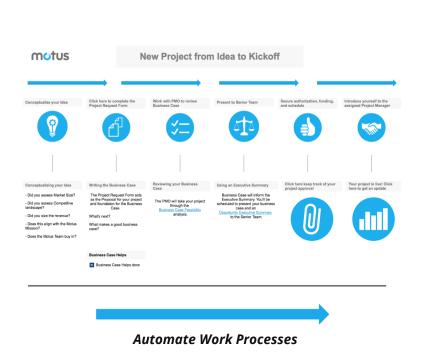
### **Motus**

### PMO Work Management Flow



### **How Motus Optimizes Their PMO**

Optimizing portfolio and project management insights in real time



### Path to GREEN **Total Active Projects** Project Name Status Headline Next Gen. Phase 3 Development is in progress. The We need all Next Gen dev teams team has experienced resource aligned on the scope of each feature Active Project Status - Count changes and thus at risk to deliver and the overall end-to-end admin by the end of 2018. Team is still working on knowledge transfer to Motus Banking System The team released MBS Phase 1 Phase 1.2 is green. Ph. 2.0 is vellow. Vellow to Production on 8/30. The team is Need an updated timeline for fuel card working with Vika on migrating integration work. Maintain Close Green customer reconciliation data from communication between TTN and Excel to MBS Motus teams: remove roadblocks as The team is also working on soon as they arise

Electron Gas Card Project

developing the NACHA file generation in MBS and finished

the 2nd sprint for the fuel card reconciliation work in prep for the beta in October

hun fives Integration testing is

starting Monday 9/24. Plan to

Team is finishing up dev, QA, and Will remain yellow due to tight timeline

and rick

**Project Health Dashboard** 

Deploy with Confidence

## **How Motus Optimizes Their PMO**



### **Project Counts by Business Unit**

Business Unit					Project	t Counts I	by Busine	ss Unit O	rigin	
Metric	Result	% of Total								
Marketing	0	096	Marketing	0						
Data Services	0	096	Data Services							
Service (Development)	2	1396	Service (Development)			2				
Finance	3	1996	Finance				3			
Corporate Strategy	2	1396	Corporate Strategy			2				
Sales & Marketing	0	096	Sales & Marketing Customer Success							
Customer Success	0	096	Product							7
Product	7	44%	IT Infrastructure	0						
IT Infrastructure	0	0%				2	2	4		-

Make Collaboration Work

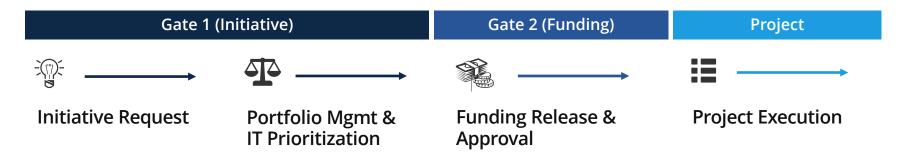


Make Better Decisions, Faster



## **IT Portfolio Management Process Flow**

Key Success Factors: IT Leadership Team Support and a Structured Governance



### **Pain Points**

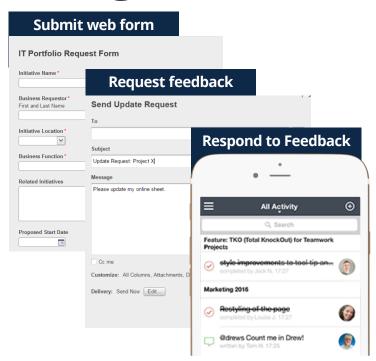
- Manual Excel forms
- Frequent status requests
- Transpose PowerPoint to Excel

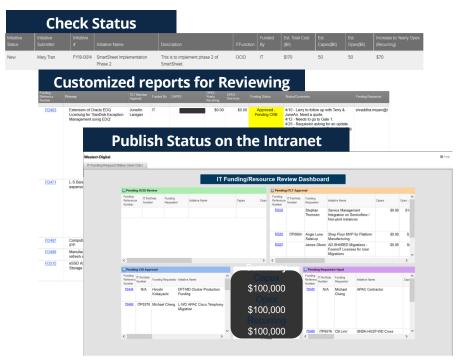
### **Smartsheet Solution**

- Automated web forms
- Real-time status updates
- Single source of truth



# IT Portfolio Management Process Using Smartsheet

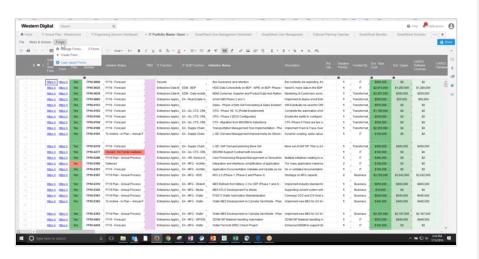




## **PMO Optimization with Work Mgmt**

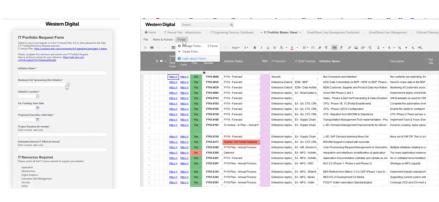
Net benefit? Optimizing portfolio and project management insights in real time!

### IT Portfolio Master Sheet



### **Automate Work Processes**

### **IT Funding Request Tracker**

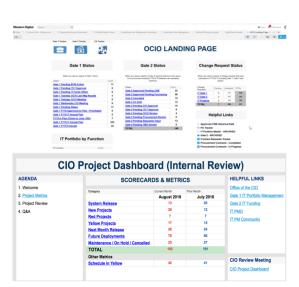


Deploy with Confidence

Converge OCS and ICS Host a

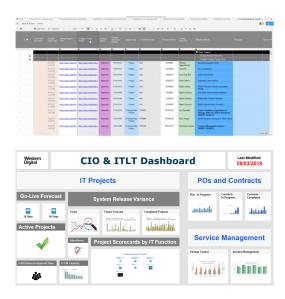
# **PMO Optimization with Work Mgmt**

### Status Dashboard & Change Request Tracker



Make Collaboration Work

### Master Project Tracker & Portfolio Management



Make Better Decisions, Faster







- Share your feedback in our survey in the ENGAGE app
- Stop by the Smartsheet Control Center and Accelerators booth on the first floor
- Visit the Innovation Center for hands-on learning, support, services, swag, and more

